

XD Series Bi-Stable Flex 1 Relay/ACR/LVD

500 Amp Continuous Capability / Extremely Compact Footprint

Available With or Without Intuitive Front Facing Manual Override Knob with Ability to Lock Device ON or OFF for Servicing

Flexible Functionality via Dip Switches, utilize as a Relay/Battery Disconnect, Automatic Charging Relay, or Low Voltage Disconnect

Supports Single/Multiple Engine Installations with Dual Start/Engine Isolation Inputs


Remote ON/OFF/Auto Input Allows Forced Close or Open or Allowing Automatic Operation based on Voltage

Local and Remote LED Indicators













Ultra-Low Power Draw: Lowest off-state current draw in industry (1.3 mA)



Simple & Robust Installation: Sealed plug/harness included. Combined timer & high-amp relay reduces install time/costs. Optional output bus bar connects RT or CT fuse blocks.



Flexible Application Options: Install as a Time Delay Relay, Battery Management Relay, Low Voltage Disconnect, or Simple Relay. On/Off trigger via external Ignition signal and/or alternator voltage sense and adjustable low voltage protection levels increase flexibility



Adjustable Optional OFF Time Delay: 0 seconds to 4 hours.



Diagnostic Feedback via optional external led and on-board LEDs



Bullet-proof Construction: Sealed unit, high temperature materials allow mounting anywhere on vehicle. Integrated thermal overload protection



Optional Kill Switch eliminates need for using thermal circuit breakers as service maintenance switches, reducing voltage drop to electrical loads.



Meets Stringent OEM Standards for electrical transient self-protection

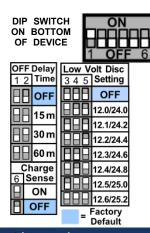


4 Year Industry Leading Warranty

Install Guidelines & Dip Switch Settings

(1) DISCONNECT BATTERY FROM ELECTRICAL SYSTEM BEFORE INSTALLING (2) INSTALL A 7.5 - 10.0 A FUSE ON THE BLACK GROUND RETURN WIRE

(3) DIP SWITCHES ARE SET FOR EACH INDIVIDUAL RELAY POSITION
WITHIN AN XD RELAY WITH TWO OR MORE RELAY POSITIONS

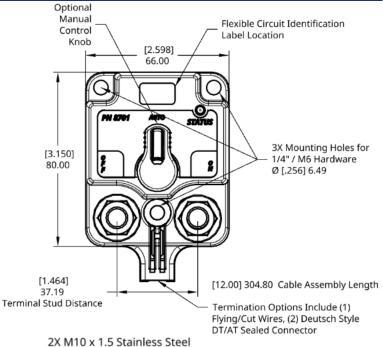


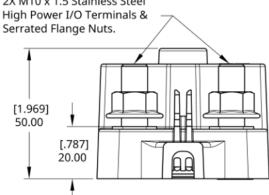
DS1-DS2 sets delay between Off Trigger and Relay OFF. OFF is for install testing or pure relay functionality without time delay

DS3-DS5 defines LVD disconnect voltage (15 sec delay), overrides time delay if both are enabled)

DS6 determines if input stud Voltage Sense will trigger Relay ON/OFF events. IF DS1-DS5 are OFF while DS6 is ON, device will act as an automatic charging relay (see next page for various modes of operation based on dip switches.

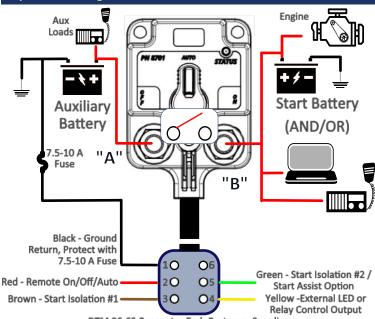
Dimensions





* Custom product configurations available including control harness wires, time delays, voltage settings, dip switch functionality, and control input functionality. Low minimum quantities and short lead time for samples or production. Contact support@egismobile.com

System Diagram



DTM 06-6S Connector End. Customer Supplies DTM04-6P or Cuts & Uses Individual Wire Terminations

| <i></i> | | c· | | |
|---------|-------|----------|------|----|
| \n | ecij | πcc | | mc |
| טט | 66011 | | 1616 | |
| ~ | | | | |

| Input Voltage Range (Vdc) | 8.0 - 36.0 Auto-Ranging | | |
|--|-------------------------|-----------------------|--|
| Nominal Voltage (Vdc) | 12 | 24 | |
| V_Close Voltage Trigger (Vdc) | 13.1 | 26.2 | |
| V_Open Voltage Trigger (Vdc) | 12.7 | 24.4 | |
| Over Voltage Protection (Vdc) (5 sec) | 17.0 | 34.0 | |
| State Change Current (20 msec) | 5.0 A | 3.0 A | |
| Standby Current (mA) | 1.3 | 1.3 | |
| Live Current Switching -50,000 cycles | 12V/300A | 24V/300A | |
| Mechanical Switching Life | 1,000,000 cycles | | |
| 2/0 AWG - 30sec/5min/Continuous | 1000 / 400 | 1000 / 400 / 225 Amps | |
| 4/0 AWG - 30sec/5min/Continuous | 1100 / 400 / 300 Amps | | |
| 2x 4/0 AWG - 30sec/5min/Cont. 1600 / 7 | | / 500 Amps | |
| Hardware Material Stainless Steel Self-Locking | | el Self-Locking | |
| Terminal Stud Torque | 120 in-lbs | | |
| LED/Aux Output Max Drive Current | 400 milli-Amps | | |
| Min Source Current for Inputs | 10 micro-Amps | | |
| | | | |

Part Numbers Knob Connection Resell Pack Bulk Pack

| XD Flex Relay/ACR | Yes | Tinned Wire | 8710-1100 | 8710-1100B |
|-------------------|-----|--------------------|-----------|------------|
| XD Flex Relay/ACR | No | Tinned Wire | 8710-1200 | 8710-1200B |
| XD Flex Relay/ACR | Yes | Deutsch DTM | 8810-1100 | 8810-1100B |
| XD Flex Relay/ACR | No | Deutsch DTM | 8810-1200 | 8810-1200B |

| Related Products | Knob | Resell Pack | Bulk Pack |
|--|------|-------------|------------|
| XD Battery Disconnect Switch | Yes | 8710-1500 | 8710-1500B |
| XD Battery Disconnect Switch | No | 8801-1600 | 8810-1600B |
| XD Automatic Charging Relay ACR | Yes | 8710-1300 | 8710-1300B |
| XD Flex - Relay / ACR / LVD | No | 8810-1110 | 8810-1110B |







Methods of Operation

Remotely Operated Relay Mode- Specific Functions

Flex Relay Opens (Turns OFF) within 0-3 seconds if:

- 1) Rem Ctrl (Red) wire loses +Vdc and shift to Gnd or Floating Line Flex Relay Closes (Turns ON) within 0-3 sec if:
- 1) Rem Ctrl (Red) wire is connected to +Vdc

Automatic Charging Relay (ACR) Mode - Specific Functions

Flex Relay Automatically Opens (Turns OFF) after 10 sec if:

- 1) Voltage on Either Input to Relay < V Open and
- 2) Rem Ctrl (Red) wire is not connected to +Vdc
- ACR Relay Automatically Closes (Turns ON) after 3 sec if:
 - 1) Voltage on Either Input to Relay > V Close
 - 2) Rem Ctrl (Red) wire is not connected to Gnd
 - 3) Start Isolation Input Wires SI#1 (Brown) and SI#2 (Green) Not Connected to +Vdc

Low Voltage Disconnect (LVD) Mode - Specific Functions

Flex Relay Closes (Turns ON) if:

- 1) Voltage on Either Input to Relay > V_Close if V_Sense = ON and Start Isolation Input Wires SI#1 (Brown) and SI#2 (Green) Not Connected to +Vdc and Rem Ctrl (Red) wire not connected to +Vdc
- 2) Rem Ctrl (Red) wire is connected to +Vdc

Flex Relay Automatically Opens (Turns OFF) after 15 sec if:

1) Voltage on Either Input to Relay < V_LVD per DS3-DS4 and Rem Ctrl (Red) wire is not connected to +Vdc or Gnd

Time Delay Off Mode - Specific Functionality

Flex Relay Begins Time Delay Countdown if DS1 or DS2 = ON and the following conditions occur and remain for T_Delay per DS1 & DS2:

- 1) Voltage on Either Input to Relay < V_Open DS6 (V_sense) = ON and Rem Ctrl (Red) wire is not connected to +Vdc or Gnd, or:
- 2) V_Sense = OFF and Rem Ctrl (Red) wire changes from +Vdc to Float or Gnd

Flex Relay General Functionality

Flex Relay Opens (Turns OFF) immediately if:

- 1) Voltage on Either Input to Relay > 9 Vdc (minimum operating Voltage) and either any of the following three conditions exist:
- 2) Rem Ctrl (Red) wire is connected to Gnd
- 3) Start Isolation Input Wire SI#1 (Brown) is Connected to +Vdc and Ctrl (Red) wire is not connected to Gnd
- 4) Start Isolation Input Wire SI#2 (Green) is Connected to +Vdc and Ctrl (Red) wire is not connected to Gnd

Start Isolation Triggering Prevents Voltage Based Automatic Closing:

- 1) For as long as one or more of the two Start Isolation Lines SI#1 and/or SI#2 have +Vdc applied on the wires
- 2) For 3 minutes after +Vdc is no longer applied to both Start Isolation Lines SI#1 and/or SI#2 have +Vdc applied on the wires

Manual Override Mode Prevents Voltage Based Open or Closing:

1) For as long as the manual knob (if equipped) is not positioned in the "Auto/Rem" orientation

Upon Startup or Returning the Relay from Manual to Auto/Rem Mode:

- 1) The remote LED will remain OFF regardless of the physical status of the Relay until the Relay is remotely forced ON/OFF or automatically attempts to turn itself ON/OFF.
- 2) The local LED will rapid flash if the device has an input voltage that would dictate a pending ON or OFF is necessary.

*** Response time to Relay ON trigger may vary due to device hibernation timing. Response to successive ON/OFF triggers may be delayed due to internal relay timing protections

Local / Remote LED Indicators

| Flex Relay Status | Local LED | Rem LED |
|---|------------------------|------------------------|
| Relay OFF - Normal | Off | Off |
| Relay ON - Normal | On | On |
| Relay On - Pending Off | On w/3x Off Flashes | On |
| Relay Off - Pending On | Off w/3x On Flashes | Off |
| Relay Off - Start Isolation Mode | Off w/4x On Flashes | Off |
| Relay Off - Under/Over-Voltage Mode | Off w/5x On Flashes | Off |
| Manual Override Engaged | Off w/2x On Flashes | Off w/2x On Flashes |
| Relay Off - Power Hibernation Mode | Off w/1x On Flash | Off |
| Power Up / Manual Mode Exited and Pending On or Off Event | Continuous Flashing | Off |

Priority of Input Response: Flex Relay will utilize the following priority in general when deciding which inputs to follow when a conflict between inputs is present Responses

- 1) Remote Ctrl (Red) Wire
- 2) Manual Knob control (if equipped)
- 3) Low Voltage Protection / Over-Voltage Protection
- 4) Start Isolation Lines SI#1 & SI#2
- 5) Automatic Operation via Voltage Sensing of Input Studs (if enabled)

| Flex Relay Configuration Op | tions_ | | |
|--|---------------|----------------|------------------|
| iex nelay conjigaration op | Time Delay | LVD Protect | Voltage Sense |
| Function | DS1-2 | DS3-5 | DS6 |
| Remotely Operated Relay | All OFF | All OFF | OFF |
| Remotely Operated Relay with Off Time Delay | Enable | All OFF | OFF |
| Low Voltage Disconnect: Remotely Closed Relay with Voltage Based Off | All OFF | Enable | OFF |
| Remotely Operated Relay with Off Time Delay and Low Voltage Protection During Time Delay | Enable | Enable | OFF |
| Automatic Charging Relay (ACR) with Ability to Remotely Force On/OFF | All OFF | All OFF | ON |
| Remote or Voltage Triggered Relay with Off Time Delay | Enable | All OFF | ON |
| ow Voltage Disconnect: Remote or Voltage Triggered Closing Relay With Voltage Based Off | All OFF | Enable | ON |
| Remote or Voltage Triggered Closing Relay with Remote and Voltage Based Off Trigger with Time Delay and Low Voltage Protection During Time Delay | Enable | Enable | ON |



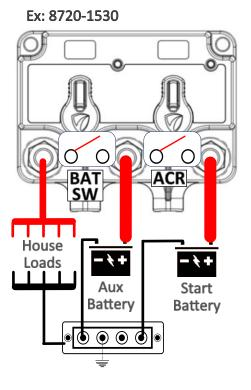




8720 - Dual XD Relay



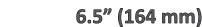


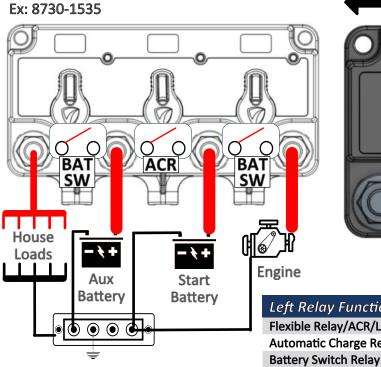


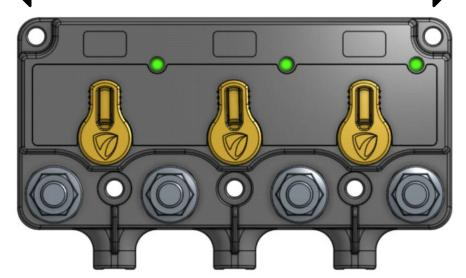


| Left Relay Function | Right Relay Function | Part # |
|------------------------|------------------------|------------|
| Flexible Relay/ACR/LVD | Flexible Relay/ACR/LVD | 8720-1110B |
| Automatic Charge Relay | Battery Switch Relay | 8720-1250B |
| Battery Switch Relay | Automatic Charge Relay | 8720-1520B |
| Automatic Charge Relav | Automatic Charge Relay | 8720-1330B |

8730 - Triple XD Relay







| Left Relay Function | Center Relay Function | Right Relay Function | Part # |
|-------------------------------|-------------------------------|------------------------|------------|
| Flexible Relay/ACR/LVD | Flexible Relay/ACR/LVD | Flexible Relay/ACR/LVD | 8730-1111B |
| Automatic Charge Relay | Automatic Charge Relay | Automatic Charge Relay | 8730-1333B |
| Battery Switch Relay | Automatic Charge Relay | Battery Switch Relay | 8730-1535B |

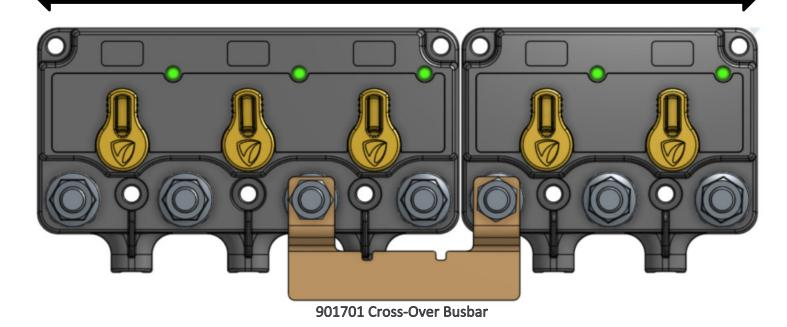


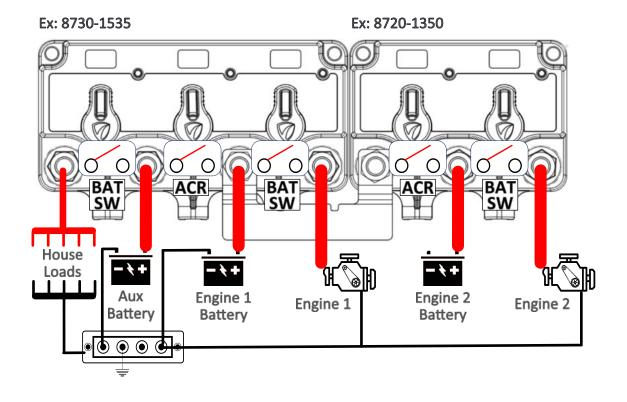




Triple Battery Relay / ACR Cluster

11" (280 mm)





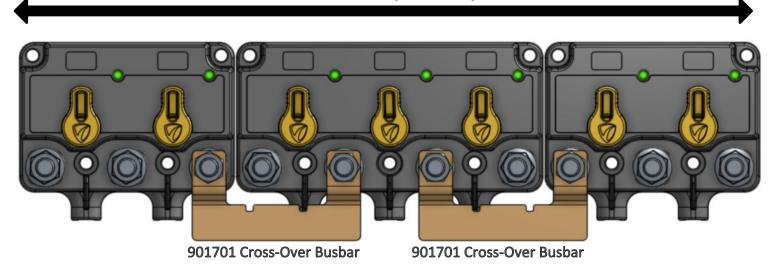






Quad Battery Bank Relay / ACR Cluster

15.75" (400 mm)



Ex: 8720-1530 Ex: 8730-1535 Ex: 8720-1350

